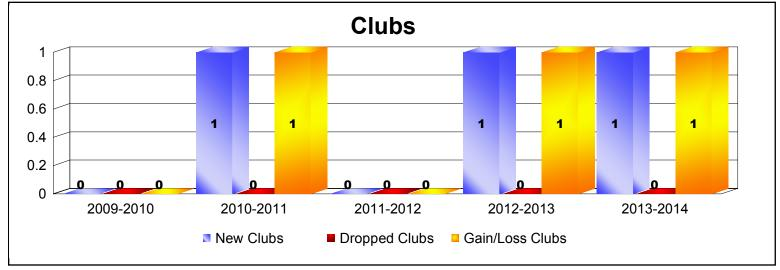
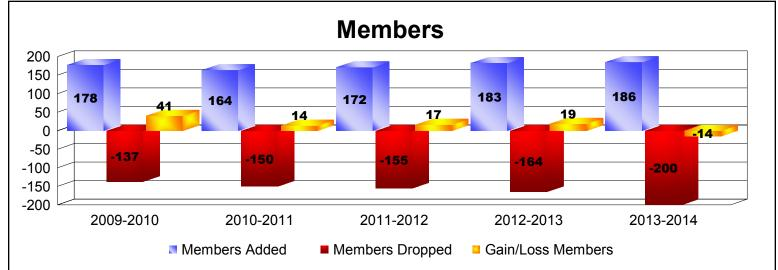
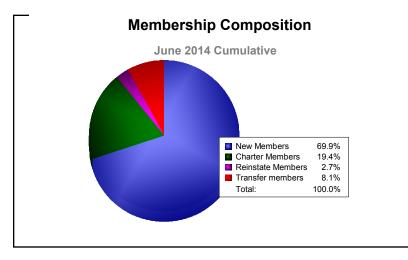
District A 15

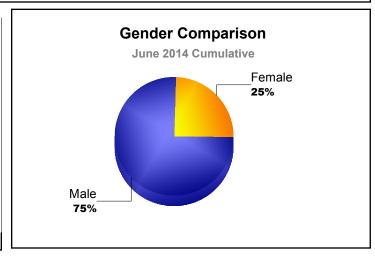
As of June 2014 Cumulative

Year	New Clubs	Dropped Clubs	Gain/ Loss Clubs	New Members	Charter Members	Reinstate Members	Transfer Members	Total Member Added	Total Members Dropped	Gain/ Loss Members
2009-2010	0	0	0	159	0	5	14	178	-137	41
2010-2011	1	0	1	123	26	3	12	164	-150	14
2011-2012	0	0	0	154	0	4	14	172	-155	17
2012-2013	1	0	1	157	20	3	3	183	-164	19
2013-2014	1	0	1	130	36	5	15	186	-200	-14
Average	1	0	1	145	16	4	12	177	-161	15









MBR0065 Page 1 of 1 9/2/2014 12:29:04PM